

TGS-9200-M12 Series

EN50155 20-port managed Gigabit Ethernet switch with 20x10/100/1000Base-T(X), M12 connector

Features

- Leading EN50155-compliant Ethernet switch for rolling stock application
- Support O-Ring (recovery time < 30ms over 250 units of connection) and MSTP(RSTP/STP compatible) for Ethernet
- **Open-Ring** support the other vendor's ring technology in open architecture
- O-Chain allow multiple redundant network rings
- Support standard IEC 62439-2 MRP (Media Redundancy Protocol) function
- Support IEEE 1588v2 clock synchronization
- Support IPV6 new internet protocol version
- Support Modbus TCP protocol
- Support IEEE 802.3az Energy-Efficient Ethernet technology
- Provided HTTPS/SSH protocol to enhance network security
- Support SMTP client
- Support IP-based bandwidth management
- Support application-based QoS management
- Support Device Binding security function
- Support DOS/DDOS auto prevention
- IGMP v2/v3 (IGMP snooping support) for filtering multicast traffic
- Support SNMP v1/v2c/v3 & RMON & 802.1Q VLAN Network Management
- Support ACL, TACACS+ and 802.1x User Authentication for security
- Supports 9.6K Bytes Jumbo Frame
- Multiple notification for warning of unexpected event
- Web-based ,Telnet, Console (CLI), and Windows utility (Open-Vision) configuration
- Support LLDP Protocol
- Provided 2xRelay bypass function with four gigabit ports (-BP2 model)
- Wall mounting enabled





















Introduction

ORing's TransporterTM series managed Ethernet switches are designed for industrial applications, such as rolling stock, vehicle, and railway applications. TGS-9200-M12 is managed Redundant Ring Ethernet switch with 20x10/100/1000Base-T(X) ports which is specifically designed for the toughest and fully compliant with EN50155 requirement. The switch support Ethernet Redundancy protocol, **O-Ring** (recovery time < 30ms over 250 units of connection), Open-Ring, O-Chain, MRP and MSTP/RSTP/STP (IEEE 802.1s/w/D) can protect your mission-critical applications from network interruptions or temporary malfunctions with its fast recovery technology. TGS-9200-M12-BP2 includes 2 sets of bypass ports that protect the network from failures and Network maintenance by ensuring network integrity during power loss. And support wide operating temperature from -40 °C to 70 °C. TGS-9200-M12 can also be managed centralized and convenient by Open-Vision, Except the Web-based interface, Telnet and console (CLI) configuration. Therefore, the switch is one of the most reliable choices for EN50155 highly-managed Ethernet application.

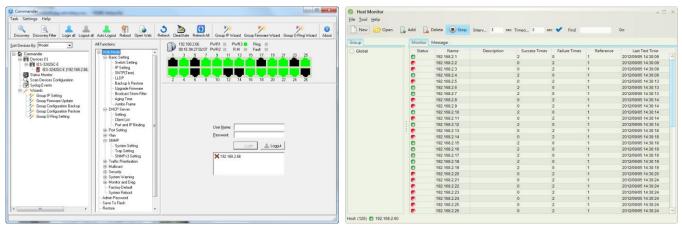
- O-Ring: O-Ring is ORing's proprietary redundant ring technology, with recovery time of less 30 milliseconds and up to 250 nodes. The O-Ring redundant ring technology can protect mission-critical application from network interruptions or temporary malfunction with its fast recover technology.
- Open-Ring: Open-Ring is an enhanced redundant technology that makes ORing's switches compatible with other vendor's proprietary redundant ring technologies. It enables ORing's switches to form a single ring with other vendor's switch. In cases where the ring is setup using proprietary technology, ORing offers a compatibility service where ORing can make its switches compatible with your particular network requirements.
- O-Chain: O-Chain is the revolutionary network redundancy technology that provides the add-on network redundancy topology for any backbone network, O-Chain allows multiple redundant network rings of different redundancy protocols to join and function together as a larger and more robust compound network topology. O-Chain providing ease-of-use while maximizing fault-recovery swiftness, flexibility, compatibility, and cost-effectiveness in one set of network redundancy topology.
- MRP: Media Redundancy Protocol (MRP) is a data network protocol standardized by the IEC 62439-2. It allows
 rings of Ethernet switches to overcome any single failure with recovery time much faster than achievable with
 Spanning Tree Protocol.
- IP-based Bandwidth Management: The switch provide advanced IP-based bandwidth management which can limit the maximum bandwidth for each IP device. User can configure IP camera and NVR with more bandwidth and limit other device bandwidth.
- <u>Application-Based QoS</u>: The switch also support application-based QoS. Application-based QoS can set highest priority for data stream according to TCP/UDP port number.
- <u>Device Binding Function</u>: ORing special Device Binding function can only permit allowed IP address with MAC address
 to access the network. Hacker cannot access the IP surveillance network without permission. It can avoid hacker
 from stealing video privacy data and attacking IP camera, NVR and controllers.
- Advanced DOS/DDOS Auto Prevention: The switch also provided advanced DOS/DDOS auto prevention. If there is any IP flow become big in short time, the switch will lock the source IP address for certain time to prevent the attack. Its hardware based prevention so it can prevent DOS/DDOS attack immediately and completely.
- <u>IEEE 1588v2 Technology</u>: The IEEE 1588v2 technology can fulfill precision time synchronization requirements for protection and control applications.
- Modbus TCP: This is a Modbus variant used for communications over TCP/IP networks.
- **IEEE 802.3az Energy-Efficient Ethernet :** This is a set of enhancements to the twisted-pair and backplane Ethernet family of networking standards that will allow for less power consumption during periods of low data activity. The intention was to reduce power consumption by 50% or more.

Railway Application

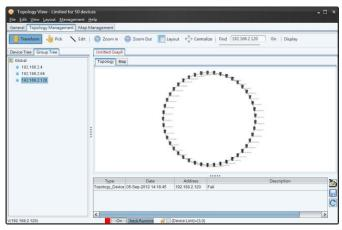


Open-Vision

ORing's switches are intelligent switches. Different from other traditional redundant switches, ORing provides a set of Windows utility (Open-Vision) for user to manage and monitor all of industrial Ethernet switches on the industrial network.



Commander Host Monitor



Topology View

Pin Definition

• 10/100/1000Base-T(X) M12 port

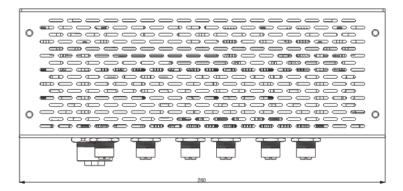


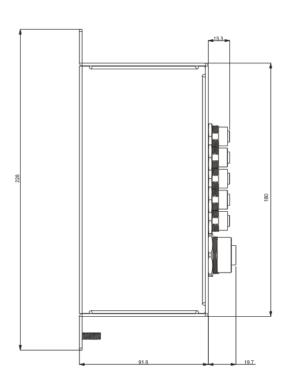
M12 Pin Definition		
Pin No.	Description	
#1	BI_DC+	
#2	BI_DD+	
#3	BI_DD-	
#4	BI_DA-	
#5	BI_DB+	
#6	BI_DA+	
#7	BI_DC-	
#8	BI_DB-	

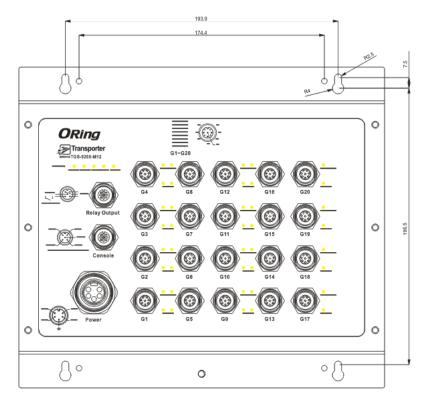
Dimension

Model Name: TGS-9200-M12

Unit: mm

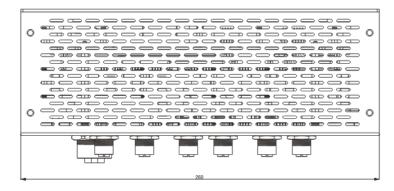


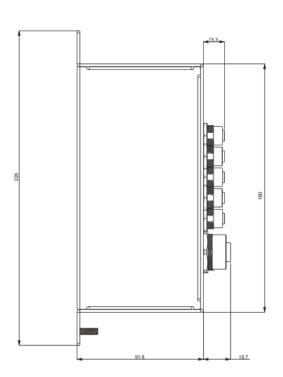


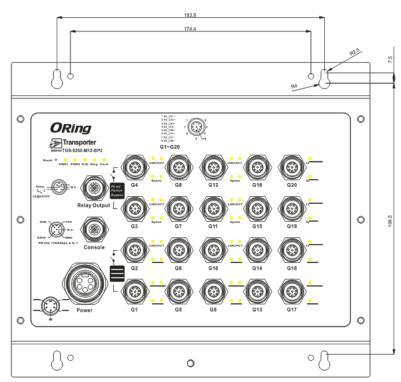


Model Name: TGS-9200-M12-BP2

Unit: mm







Specifications

ORing Switch Model	TGS-9200-M12	TGS-9200-M12-BP2		
Physical Ports				
10/100/1000Base-T(X) ports in M12 Auto MDI/MDIX	20 (8-pin A-coding)	20 (8-pin A-coding with 2 x bypass function included)		
Technology				
	IEEE 802.3 for 10Base-T			
	IEEE 802.3u for 100Base-TX			
	IEEE 802.3ab for 1000Base-T			
	IEEE 802.3x for Flow control			
Ethernet Standards	IEEE 802.3ad for LACP (Link Aggregation Control	Protocol)		
	IEEE 802.1p for COS (Class of Service)			
	IEEE 802.1Q for VLAN Tagging			
	IEEE 802.1w for RSTP (Rapid Spanning Tree Protocol)			
	IEEE 802.1s for MSTP (Multiple Spanning Tree Protocol)			
	IEEE 802.1x for Authentication			

	IEEE 802.1AB for LLDP (Link Layer Discovery Protoco	ol)		
MAC Table	8k			
Priority Queues	8			
Processing	Store-and-Forward			
	Switching latency: 7 us			
Switch Properties	Switching bandwidth: 40Gbps Max. Number of Available VLANs: 256			
·	IGMP multicast groups: 128 for each VLAN			
	Port rate limiting: User Define			
Jumbo frame	Up to 9.6K Bytes			
	Device Binding security feature			
	Enable/disable ports, MAC based port security Port based network access control (802.1x)			
Security Features	VLAN (802.1Q) to segregate and secure network traffic			
·	Radius centralized password management			
	SNMPv3 encrypted authentication and access security			
	Https / SSH enhance network security			
	STP/RSTP/MSTP (IEEE 802.1D/w/s) Redundant Ring (O-Ring) with recovery time less that	an 20ms over 250 units		
	TOS/Diffserv supported	in 30ms over 230 units		
	Quality of Service (802.1p) for real-time traffic			
	VLAN (802.1Q) with VLAN tagging and GVRP support	ted		
	IGMP Snooping			
Software Features	IP-based bandwidth management Application-based QoS management			
	DOS/DDOS auto prevention			
	Port configuration, status, statistics, monitoring, seco	urity		
	DHCP Server/Client/Relay			
	SMTP Client			
	Modbus TCP			
	O-Ring Open-Ring			
Network Redundancy	O-Chain			
	MRP			
	MSTP (RSTP/STP compatible)			
RS-232 Serial Console Port	RS-232 in M12 (A-coding) connector with console ca	ble. 115200bps, 8, N, 1		
LED indicators				
Power Indicator (PWR)	Green: Power LED x 2			
Ring Master Indicator (R.M.)	Green: Indicates that the system is operating in O-F	Ring Master mode		
, ,	Green : Indicates that the system operating in O-Rin			
O-Ring Indicator (Ring)	Green Blinking : Indicates that the Ring is broken.	3		
Fault Indicator (Fault)	Amber : Indicate unexpected event occurred			
10/100/1000D T(V) M12 D I	Up of Green LED for Link/Act indicator.			
10/100/1000Base-T(X) M12 Port Indicator	Down of dual color LED for Ethernet speed indicator	: Green LED for 1000Mbps, Amber for 100Mbps, Off for		
mulcator	10Mbps			
Fault contact				
Relay	Relay output to carry capacity of 3A at 24VDC on M1	2 connector (5-pin A-coding)		
Power				
Redundant Input power	Dual DC inputs. 12~48VDC on 5-pin M23 connector	Dual DC inputs. 12~48VDC on 5-pin M23 connector		
Power consumption (Typ.)	20 Watts	20.5 Watts		
. , , , ,		20.5 matts		
Overload current protection	Present			
Reverse Polarity Protection	Present			
Physical Characteristic				
Enclosure	IP-30			
Dimension (W x D x H)	260 (W) x 91.6 (D) x228 (H) mm (10.24 x 3.60 x 8.98 inch.)			
Weight (g)	2513g 2535g			
Environmental				
Storage Temperature	-40 to 85°C (-40 to 185°F)			
Operating Temperature	-40 to 70°C (-40 to 158°F)			

Operating Humidity	5% to 95% Non-condensing		
Regulatory approvals			
EMI	FCC Part 15, CISPR (EN55022) class A, EN50155 (EN50121-3-2, EN55011, EN50121-4)		
EMS	EN61000-4-2 (ESD), EN61000-4-3 (RS), EN61000-4-4 (EFT), EN61000-4-5 (Surge), EN61000-4-6 (CS), EN61000-4-8, EN61000-4-11		
Shock	IEC60068-2-27		
Free Fall	IEC60068-2-32		
Vibration	IEC60068-2-6		
Safety	EN60950-1		
Warranty	5 years		

Ordering Information



Code Definition	10/100/1000Base-T(X) Number	Port	Additional Port Number	Bypass Function
Option	- 20 : 20 ports		- 0: 0 ports	- BP2: 2xbypass function included

Avsilabla	Model Name	Description
Available Model	TGS-9200-M12	EN50155 20-port managed Gigabit Ethernet switch with 20x10/100/1000Base-T(X), M12
		connector
	TGS-9200-M12-BP2	EN50155 20-port managed Gigabit Ethernet switch with 20x10/100/1000Base-T(X), M12
100 3200 III 12 B1 2	connector and 2xbypass included	

Packing List

- TGS-9200-M12 x 1
- ORing Tool CD x 1
- Quick Installation Guide x 1

Optional Accessories

- Open-Vision M500 : Powerful Network
 - Management Windows Utility Suit, 500 IP devices
- M12C: M12 cable accessories
- Console cable