

## TPS-3082GT-M12X-BP1

EN50155 10-port managed PoE Ethernet switch with 8x10/100Base-T(X) P.S.E. and 2x10/100/1000Base-T(X), X-coded M12 connector and 1xbypass included



#### **Features**

- Leading EN50155-compliant Ethernet switch for rolling stock application
- 8 ports P.S.E. fully compliant with IEEE802.3at standard, provide up to 30 Watts per port
- World's fastest Redundant Ethernet Ring: O-Ring (recovery time < 10ms over 250 units of connection)</p>
- STP/RSTP/MSTP supported
- Support PTP Client (Precision Time Protocol) clock synchronization
- IGMP v2/v3 (IGMP snooping support) for filtering multicast traffic
- SNMP v1/v2c/v3 support for secured network management
- RMON for traffic monitoring
- Support VLAN and LLDP protocol
- DHCP assign each Equipment IP by each Port
- Provided Relay bypass function with two gigabit ports
- Event notification through Syslog, Email, SNMP trap, and Relay Output
- Windows utility (Open-Vision) support centralized management and configurable by Web-based ,Telnet, and Console (CLI)
- M12 connectors to guarantee reliable operation against environmental disturbances
- Wall mounting enabled

















ORing's Transporter<sup>™</sup> series managed Ethernet switches are designed for industrial applications, such as rolling stock, vehicle, and railway applications. The TPS-3082GT-M12X-BP1 is a managed PoE Redundant Ring Ethernet switch with 8x10/100Base-T(X) P.S.E. and 2x10/100/1000Base-T(X) X-coded ports which is specifically designed for the toughest and fully compliant with EN50155 requirement. With completely support of Ethernet Redundancy protocol, O-Ring (recovery time < 10ms over 250 units of connection), and MSTP/RSTP/STP (IEEE 802.1s/w/D) can protect your mission-critical applications from network interruptions or temporary malfunctions with its fast recovery technology.

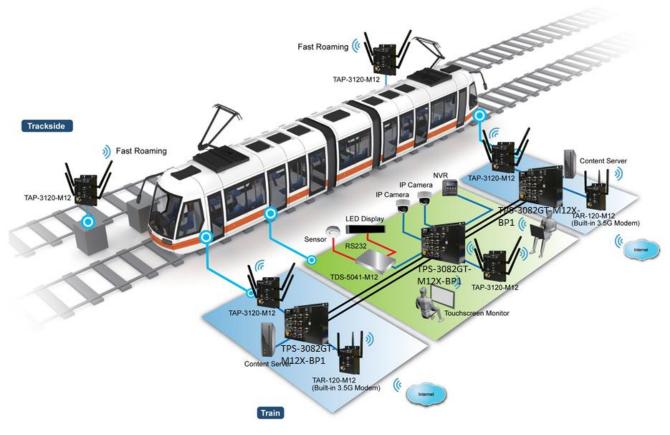
TPS-3082GT-M12X-BP1 also supports Power over Ethernet, a system to transmit electrical power, along with data, to remote devices over standard twisted-pair cable in an Ethernet network. Each TPS-3082GT-M12X-BP1 switch has 8X10/100Base-T(X) P.S.E. (Power Sourcing Equipment) ports. P.S.E. is a device (switch or hub for instance) that will provide power in a PoE setup. TPS-3082GT-M12X-BP1 EN50155 Ethernet switch use M12 connectors to ensure tight, robust connections, and guarantee reliable operation against environmental disturbances, such as vibration and shock. TPS-3082GT-M12X-BP1 can be managed centralized and convenient by a powerful windows utility ~ Open-Vision. In addition, the wide operating temperature range from -40 °C to 75°C can satisfy most of operating environment. Therefore, the switch is one of the most reliable choices for rolling stock and highly-managed Ethernet application.

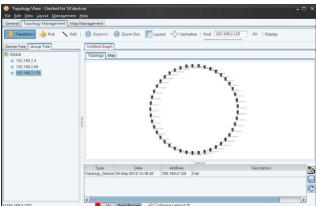


#### **Open-Vision**

ORing's switches are intelligent switches. Different form other traditional redundant switches, ORing provides a set of Windows utility (Open-Vision) for user to manage and monitor all of industrial Ethernet switches on the industrial network.

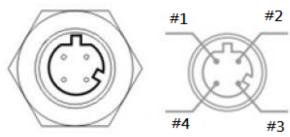
#### Railway Application







## **PoE Pin Definition**



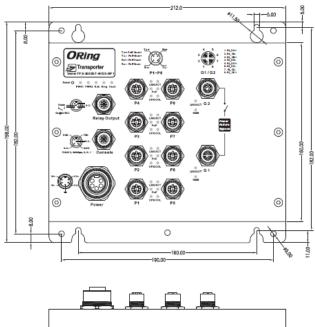
1	M12 D-coding Pin Definition	
Pin No.	Description	
#1	TX+ with PoE Vout+	
#2	RX+ with PoE Vout-	
#3	TX- with PoE Vout+	
#4	RX- with PoE Vout-	

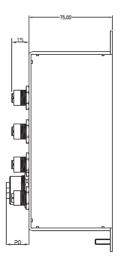


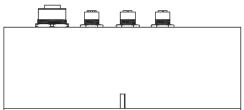
	M12 X-coding Pin Definition	
Pin No.	Description	
#1	BI_DA+	
#2	BI_DA-	
#3	BI_DB+	
#4	BI_DB-	
#5	BI_DD+	
#6	BI_DD-	
#7	BI_DC-	
#8	BI_DC+	

### Dimension

#### Dimension (Unit =mm)







# **Specifications**

ORing Switch Model	TPS-3082GT-M12X-BP1
Physical Ports	
10/100 Base-T(X) Ports in M12 Auto MDI/MDIX with P.S.E.	8 x M12 connector (4-pin D-coding)
10/100/1000Base-T(X) ports in M12	2 x M12 connector (8-pin X-coding)
RS-232 Serial Console Port	RS-232 in M12 connector (A-coding). Baud rate setting: 9600bps, 8, N, 1
Technology	
Ethernet Standards	IEEE 802.3 for 10Base-T IEEE 802.3u for 100Base-TX IEEE 802.3ab for 1000Base-T IEEE 802.3x for Flow control IEEE 802.3ad for LACP (Link Aggregation Control Protocol ) IEEE 802.1D for STP (Spanning Tree Protocol) IEEE 802.1p for COS (Class of Service) IEEE 802.1Q for VLAN Tagging IEEE 802.1w for RSTP (Rapid Spanning Tree Protocol) IEEE 802.1s for MSTP (Multiple Spanning Tree Protocol) IEEE 802.1x for Authentication IEEE 802.1AB for LLDP (Link Layer Discovery Protocol) IEEE 802.3at PoE specification (up to 30 Watts per port for P.S.E.)
MAC Table	8192 MAC addresses

Priority Queues	4
Processing	Store-and-Forward
	Switching latency: 7 us
	Switching bandwidth: 5.6Gbps
Switch Properties	Max. Number of Available VLANs: 4096
	IGMP multicast groups: 1024 Port rate limiting: User Define
	Enable/disable ports, MAC based port security
	Port based network access control (802.1x)
Security Features	VLAN (802.1Q ) to segregate and secure network traffic
	Supports Q-in-Q VLAN for performance & security to expand the VLAN space Radius centralized password management
	SNMP v1/v2c/v3 encrypted authentication and access security
	STP/RSTP/MSTP (IEEE 802.1D/w/s)
	Redundant Ring (0-Ring) with recovery time less than 10ms over 250 units
	TOS/Diffserv supported  Quality of Service (802.1p) for real-time traffic
	VLAN (802.1Q) with VLAN tagging and GVRP supported
Software Features	IGMP Snooping for multicast filtering
	Port configuration, status, statistics, monitoring, security  SNTP for synchronizing of clocks over network
	Support <b>PTP Client</b> (Precision Time Protocol) clock synchronization
	DHCP Server / Client support
	Port Trunk support
	MVR (Multicast VLAN Registration) support  O-Ring
	STP
Network Redundancy	RSTP
	MSTP
	Relay output for fault event alarming Syslog server / client to record and view events
Warning / Monitoring System	Include SMTP for event warning notification via email
	Event selection support
LED Indicators	
Power Indicator	Green: Power LED x 2
Power Indicator R.M. Indicator	Green: Power LED x 2  Green: Indicate system operated in O-Ring Master mode
R.M. Indicator	Green : Indicate system operated in O-Ring Master mode
R.M. Indicator  Ring Indicator  Fault Indicator  10/100Base-T(X) M12 PoE Port	Green: Indicate system operated in O-Ring Master mode  Green: Indicate system operated in O-Ring mode
R.M. Indicator  Ring Indicator  Fault Indicator	Green: Indicate system operated in O-Ring Master mode  Green: Indicate system operated in O-Ring mode  Amber: Indicate unexpected event occurred  Up Green for port Link/Act. Down Green for PoE indicator. Amber for Collision/Duplex indicator.
R.M. Indicator  Ring Indicator  Fault Indicator  10/100Base-T(X) M12 PoE Port Indicator	Green: Indicate system operated in O-Ring Master mode  Green: Indicate system operated in O-Ring mode  Amber: Indicate unexpected event occurred
R.M. Indicator  Ring Indicator  Fault Indicator  10/100Base-T(X) M12 PoE Port Indicator  10/100/1000Base-T(X) M12 Port	Green: Indicate system operated in O-Ring Master mode  Green: Indicate system operated in O-Ring mode  Amber: Indicate unexpected event occurred  Up Green for port Link/Act. Down Green for PoE indicator. Amber for Collision/Duplex indicator.
R.M. Indicator  Ring Indicator  Fault Indicator  10/100Base-T(X) M12 PoE Port Indicator  10/100/1000Base-T(X) M12 Port Indicator	Green: Indicate system operated in O-Ring Master mode  Green: Indicate system operated in O-Ring mode  Amber: Indicate unexpected event occurred  Up Green for port Link/Act. Down Green for PoE indicator. Amber for Collision/Duplex indicator.
R.M. Indicator  Ring Indicator  Fault Indicator  10/100Base-T(X) M12 PoE Port Indicator  10/100/1000Base-T(X) M12 Port Indicator  Fault contact	Green: Indicate system operated in O-Ring Master mode  Green: Indicate system operated in O-Ring mode  Amber: Indicate unexpected event occurred  Up Green for port Link/Act. Down Green for PoE indicator. Amber for Collision/Duplex indicator.  Green for Link/Act. Amber for 100Mbps indicator
R.M. Indicator  Ring Indicator  Fault Indicator  10/100Base-T(X) M12 PoE Port Indicator  10/100/1000Base-T(X) M12 Port Indicator  Fault contact  Relay	Green: Indicate system operated in O-Ring Master mode  Green: Indicate system operated in O-Ring mode  Amber: Indicate unexpected event occurred  Up Green for port Link/Act. Down Green for PoE indicator. Amber for Collision/Duplex indicator.  Green for Link/Act. Amber for 100Mbps indicator
R.M. Indicator  Ring Indicator  Fault Indicator  10/100Base-T(X) M12 PoE Port Indicator  10/100/1000Base-T(X) M12 Port Indicator  Fault contact  Relay  Power	Green: Indicate system operated in O-Ring Master mode  Green: Indicate system operated in O-Ring mode  Amber: Indicate unexpected event occurred  Up Green for port Link/Act. Down Green for PoE indicator. Amber for Collision/Duplex indicator.  Green for Link/Act. Amber for 100Mbps indicator  Relay output to carry capacity of 3A at 24VDC on M12 connector (5-pin A-coding)
R.M. Indicator  Ring Indicator  Fault Indicator  10/100Base-T(X) M12 PoE Port Indicator  10/100/1000Base-T(X) M12 Port Indicator  Fault contact  Relay  Power  Redundant Input Power	Green: Indicate system operated in O-Ring Master mode  Green: Indicate system operated in O-Ring mode  Amber: Indicate unexpected event occurred  Up Green for port Link/Act. Down Green for PoE indicator. Amber for Collision/Duplex indicator.  Green for Link/Act. Amber for 100Mbps indicator  Relay output to carry capacity of 3A at 24VDC on M12 connector (5-pin A-coding)  Dual DC inputs. 50 ~ 57VDC on 5-pin M23 connector
R.M. Indicator  Ring Indicator  Fault Indicator  10/100Base-T(X) M12 PoE Port Indicator  10/100/1000Base-T(X) M12 Port Indicator  Fault contact  Relay  Power  Redundant Input Power  Power Consumption (Typ.)	Green: Indicate system operated in O-Ring Master mode  Green: Indicate system operated in O-Ring mode  Amber: Indicate unexpected event occurred  Up Green for port Link/Act. Down Green for PoE indicator. Amber for Collision/Duplex indicator.  Green for Link/Act. Amber for 100Mbps indicator  Relay output to carry capacity of 3A at 24VDC on M12 connector (5-pin A-coding)  Dual DC inputs. 50 ~ 57VDC on 5-pin M23 connector  11.4 Watts
R.M. Indicator  Ring Indicator  Fault Indicator  10/100Base-T(X) M12 PoE Port Indicator  10/100/1000Base-T(X) M12 Port Indicator  Fault contact Relay  Power  Redundant Input Power  Power Consumption (Typ.)  PoE Output Power	Green: Indicate system operated in O-Ring Master mode  Green: Indicate system operated in O-Ring mode  Amber: Indicate unexpected event occurred  Up Green for port Link/Act. Down Green for PoE indicator. Amber for Collision/Duplex indicator.  Green for Link/Act. Amber for 100Mbps indicator  Relay output to carry capacity of 3A at 24VDC on M12 connector (5-pin A-coding)  Dual DC inputs. 50 ~ 57VDC on 5-pin M23 connector  11.4 Watts  240 Watts (65°C) / 180Watts (75°C)
R.M. Indicator  Ring Indicator  Fault Indicator  10/100Base-T(X) M12 PoE Port Indicator  10/100/1000Base-T(X) M12 Port Indicator  Fault contact  Relay  Power  Redundant Input Power  Power Consumption (Typ.)  PoE Output Power  Overload Current Protection	Green: Indicate system operated in O-Ring Master mode  Green: Indicate system operated in O-Ring mode  Amber: Indicate unexpected event occurred  Up Green for port Link/Act. Down Green for PoE indicator. Amber for Collision/Duplex indicator.  Green for Link/Act. Amber for 100Mbps indicator  Relay output to carry capacity of 3A at 24VDC on M12 connector (5-pin A-coding)  Dual DC inputs. 50 ~ 57VDC on 5-pin M23 connector  11.4 Watts  240 Watts (65°C) / 180Watts (75°C)  Present
R.M. Indicator  Ring Indicator  Fault Indicator  10/100Base-T(X) M12 POE Port Indicator  10/100/1000Base-T(X) M12 Port Indicator  Fault contact  Relay  Power  Redundant Input Power  Power Consumption (Typ.)  PoE Output Power  Overload Current Protection  Reverse Polarity Protection	Green: Indicate system operated in O-Ring Master mode  Green: Indicate system operated in O-Ring mode  Amber: Indicate unexpected event occurred  Up Green for port Link/Act. Down Green for PoE indicator. Amber for Collision/Duplex indicator.  Green for Link/Act. Amber for 100Mbps indicator  Relay output to carry capacity of 3A at 24VDC on M12 connector (5-pin A-coding)  Dual DC inputs. 50 ~ 57VDC on 5-pin M23 connector  11.4 Watts  240 Watts (65°C) / 180Watts (75°C)  Present
R.M. Indicator  Ring Indicator  Fault Indicator  10/100Base-T(X) M12 PoE Port Indicator  10/100/1000Base-T(X) M12 Port Indicator  Fault contact  Relay  Power  Redundant Input Power  Power Consumption (Typ.)  PoE Output Power  Overload Current Protection  Reverse Polarity Protection  Physical Characteristic	Green: Indicate system operated in O-Ring Master mode  Green: Indicate system operated in O-Ring mode  Amber: Indicate unexpected event occurred  Up Green for port Link/Act. Down Green for PoE indicator. Amber for Collision/Duplex indicator.  Green for Link/Act. Amber for 100Mbps indicator  Relay output to carry capacity of 3A at 24VDC on M12 connector (5-pin A-coding)  Dual DC inputs. 50 ~ 57VDC on 5-pin M23 connector  11.4 Watts  240 Watts (65°C) / 180Watts (75°C)  Present
R.M. Indicator  Ring Indicator  Fault Indicator  10/100Base-T(X) M12 PoE Port Indicator  10/100/1000Base-T(X) M12 Port Indicator  Fault contact  Relay  Power  Redundant Input Power  Power Consumption (Typ.)  PoE Output Power  Overload Current Protection  Reverse Polarity Protection  Physical Characteristic  Enclosure	Green: Indicate system operated in O-Ring Master mode  Green: Indicate system operated in O-Ring mode  Amber: Indicate unexpected event occurred  Up Green for port Link/Act. Down Green for PoE indicator. Amber for Collision/Duplex indicator.  Green for Link/Act. Amber for 100Mbps indicator  Relay output to carry capacity of 3A at 24VDC on M12 connector (5-pin A-coding)  Dual DC inputs. 50 ~ 57VDC on 5-pin M23 connector  11.4 Watts  240 Watts (65°C) / 180Watts (75°C)  Present  Present
R.M. Indicator  Ring Indicator  Fault Indicator  10/100Base-T(X) M12 PoE Port Indicator  10/100/1000Base-T(X) M12 Port Indicator  Fault contact  Relay  Power  Redundant Input Power  Power Consumption (Typ.)  PoE Output Power  Overload Current Protection  Reverse Polarity Protection  Physical Characteristic  Enclosure  Dimension (W x D x H)	Green: Indicate system operated in O-Ring Master mode  Green: Indicate system operated in O-Ring mode  Amber: Indicate unexpected event occurred  Up Green for port Link/Act. Down Green for PoE indicator. Amber for Collision/Duplex indicator.  Green for Link/Act. Amber for 100Mbps indicator  Relay output to carry capacity of 3A at 24VDC on M12 connector (5-pin A-coding)  Dual DC inputs. 50 ~ 57VDC on 5-pin M23 connector  11.4 Watts  240 Watts (65°C) / 180Watts (75°C)  Present  Present  IP-40  212 (W) x 75 (D) x 198 (H) mm
R.M. Indicator  Ring Indicator  Fault Indicator  10/100Base-T(X) M12 PoE Port Indicator  10/100/1000Base-T(X) M12 Port Indicator  Fault contact  Relay  Power  Redundant Input Power  Power Consumption (Typ.)  PoE Output Power  Overload Current Protection  Reverse Polarity Protection  Physical Characteristic  Enclosure  Dimension (W x D x H)  Weight (g)	Green: Indicate system operated in O-Ring Master mode  Green: Indicate system operated in O-Ring mode  Amber: Indicate unexpected event occurred  Up Green for port Link/Act. Down Green for PoE indicator. Amber for Collision/Duplex indicator.  Green for Link/Act. Amber for 100Mbps indicator  Relay output to carry capacity of 3A at 24VDC on M12 connector (5-pin A-coding)  Dual DC inputs. 50 ~ 57VDC on 5-pin M23 connector  11.4 Watts  240 Watts (65°C) / 180Watts (75°C)  Present  Present  IP-40  212 (W) x 75 (D) x 198 (H) mm
R.M. Indicator  Ring Indicator  Fault Indicator  10/100Base-T(X) M12 PoE Port Indicator  10/100/1000Base-T(X) M12 Port Indicator  Fault contact  Relay  Power  Redundant Input Power  Power Consumption (Typ.)  PoE Output Power  Overload Current Protection  Reverse Polarity Protection  Physical Characteristic  Enclosure  Dimension (W x D x H)  Weight (g)  Environmental	Green: Indicate system operated in O-Ring Master mode  Green: Indicate system operated in O-Ring mode  Amber: Indicate unexpected event occurred  Up Green for port Link/Act. Down Green for PoE indicator. Amber for Collision/Duplex indicator.  Green for Link/Act. Amber for 100Mbps indicator  Relay output to carry capacity of 3A at 24VDC on M12 connector (5-pin A-coding)  Dual DC inputs. 50 ~ 57VDC on 5-pin M23 connector  11.4 Watts  240 Watts (65°C) / 180Watts (75°C)  Present  Present  IP-40  212 (W) x 75 (D) x 198 (H) mm
R.M. Indicator  Ring Indicator  Fault Indicator  10/100Base-T(X) M12 PoE Port Indicator  10/100/1000Base-T(X) M12 Port Indicator  Fault contact  Relay  Power  Redundant Input Power  Power Consumption (Typ.)  PoE Output Power  Overload Current Protection  Reverse Polarity Protection  Physical Characteristic  Enclosure  Dimension (W x D x H)  Weight (g)  Environmental  Storage Temperature	Green: Indicate system operated in O-Ring Master mode  Green: Indicate system operated in O-Ring mode  Amber: Indicate unexpected event occurred  Up Green for port Link/Act. Down Green for PoE indicator. Amber for Collision/Duplex indicator.  Green for Link/Act. Amber for 100Mbps indicator  Relay output to carry capacity of 3A at 24VDC on M12 connector (5-pin A-coding)  Dual DC inputs. 50 ~ 57VDC on 5-pin M23 connector  11.4 Watts  240 Watts (65°C) / 180Watts (75°C)  Present  Present  IP-40  212 (W) x 75 (D) x 198 (H) mm  1550 g  -40 to 85°C (-40 to 185°F)

Regulatory approvals	
EMC	EN 55022, EN 55024(CE EMC),EN 50121-4,EN 60945, FCC, EN 50121-3-2(EN50155), EN 61000-6-2, EN 61000-6-4,IEC 61000-3-2 ,IEC 61000-3-3
EMI	FCC Part 15, CISPR (EN55022) class A, EN50155 (EN50121-3-2, EN55011, EN50121-4)
EMS	EN61000-4-2 (ESD), EN61000-4-3 (RS), EN61000-4-4 (EFT), EN61000-4-5 (Surge), EN61000-4-6 (CS), EN61000-4-8, EN61000-4-11
Shock	IEC60068-2-27
Free Fall	IEC60068-2-32
Vibration	IEC60068-2-6
Safety	EN60950-1
Warranty	5 years

#### **Ordering Information**



Code Definition	10/100Base-T(X) P.S.E. Port Number	Additional Port Number	Additional Port Number
Option	- <b>08</b> : 8 ports	- 2: 2 ports	- GT: 10/100/1000Base-T(X) port

	Available	Model Name	Description
	Model	TPS-3082GT-M12X-BP1	EN50155 10-port managed PoE Ethernet switch with 8x10/100Base-T(X) P.S.E.
			and 2x10/100/1000Base-T(X), X-coded M12 connector and 1xbypass included

#### Packing List

- TPS-3082GT-M12X-BP1 x 1
- ORing Tool CD x 1
- Quick Installation Guide x 1

## **Optional Accessories**

- Open-Vision M500 : Powerful Network
  - Management Windows utility Suit, 500 IP devices
- M12C : M12 cable accessories

- DR-75-48: 75 Watts DIN-Rail power supply
- DR-120-48: 120 Watts DIN-Rail power supply
- Console cable