

TPS-9168GT-M12

EN50155 24-port managed PoE Ethernet switch with 16x10/100Base-T(X) P.S.E. and 8x10/100/1000Base-T(X), M12 connector

Features

- Leading EN50155-compliant Ethernet switch for rolling stock application
- Support O-Ring (recovery time < 30ms over 250 units of connection) and MSTP(RSTP/STP compatible) for Ethernet Redundancy
- O-Chain allow multiple redundant network rings
- Support standard IEC 62439-2 MRP*NOTE (Media Redundancy Protocol) function
- Supports IEEE 802.3af compliant PoE and total power budget 240Watts with maximum 15.4Watts per port
- Support IEEE 1588v2 clock synchronization
- Support IPV6 new internet protocol version
- Support Modbus TCP protocol
- Support IEEE 802.3az Energy-Efficient Ethernet technology
- Provided HTTPS/SSH protocol to enhance network security
- Support IP-based bandwidth management
- Support application-based QoS management
- Support Device Binding security function
- Support DOS/DDOS auto prevention
- IGMP v2/v3 (IGMP snooping support) for filtering multicast traffic
- Support SNMP v1/v2c/v3 & RMON & 802.1Q VLAN Network Management
- Support ACL and 802.1x User Authentication for security
- Support DBU-01 (Data backup unit for easy configuration backup)
- Supports 9.6K Bytes Jumbo Frame
- Multiple notification for warning of unexpected event
- Web-based ,Telnet, Console (CLI), and Windows utility (Open-Vision) configuration
- Support TTDP Protocol (Train Topology Discovery Protocol)
- Wall mounting enabled



















Introduction

ORing's Transporter™ series managed PoE Ethernet switches are designed for industrial applications, such as rolling stock, vehicle, and railway applications. TPS-9168GT-M12 is managed Redundant Ring Ethernet switch with 16x10/100Base-T(X) P.S.E. and 8x10/100/1000Base-T(X) ports which is specifically designed for the toughest and fully compliant with EN50155 requirement. The switch support Ethernet Redundancy protocol, O-Ring (recovery time < 30ms over 250 units of connection), O-Chain and MSTP/RSTP/STP (IEEE 802.1s/w/D) can protect your mission-critical applications from network interruptions or temporary malfunctions with its fast recovery technology. TPS-9168GT-M12 also support Power over Ethernet, a system to transmit electrical power up to 15.4 watts, along with data, to remote devices over standard twisted-pair cable in an Ethernet network. Each TPS-9168GT-M12 switch has 16x10/100Base-T(X) P.S.E. (Power Sourcing

*NOTE: This function is available by request only.

Equipment) ports. P.S.E. is a device (switch or hub for instance) that will provide power in a PoE connection. TPS-9168GT-M12 can also be managed centralized and convenient by Open-Vision, Except the Web-based interface, Telnet and console (CLI) configuration. Therefore, the switch is one of the most reliable choices for EN50155 highly-managed Ethernet application.

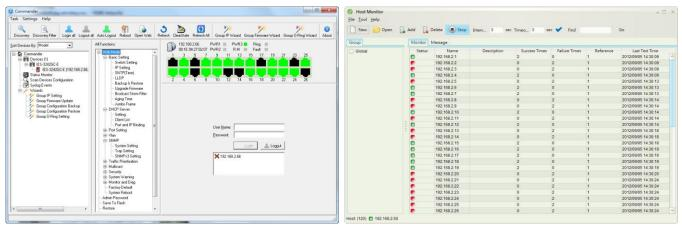
- O-Ring: O-Ring is ORing's proprietary redundant ring technology, with recovery time of less 30 milliseconds and up to 250 nodes. The O-Ring redundant ring technology can protect mission-critical application from network interruptions or temporary malfunction with its fast recover technology.
- O-Chain: O-Chain is the revolutionary network redundancy technology that provides the add-on network redundancy topology for any backbone network, O-Chain allows multiple redundant network rings of different redundancy protocols to join and function together as a larger and more robust compound network topology. O-Chain providing ease-of-use while maximizing fault-recovery swiftness, flexibility, compatibility, and cost-effectiveness in one set of network redundancy topology.
- MRP*NOTE: Media Redundancy Protocol (MRP) is a data network protocol standardized by the IEC 62439-2. It allows rings of Ethernet switches to overcome any single failure with recovery time much faster than achievable with Spanning Tree Protocol.
- **IP-based Bandwidth Management :** The switch provide advanced IP-based bandwidth management which can limit the maximum bandwidth for each IP device. User can configure IP camera and NVR with more bandwidth and limit other device bandwidth.
- <u>Application-Based QoS</u>: The switch also support application-based QoS. Application-based QoS can set highest priority for data stream according to TCP/UDP port number.
- <u>Device Binding Function</u>: ORing special Device Binding function can only permit allowed IP address with MAC address to access the network. Hacker cannot access the IP surveillance network without permission. It can avoid hacker from stealing video privacy data and attacking IP camera, NVR and controllers.
- Advanced DOS/DDOS Auto Prevention: The switch also provided advanced DOS/DDOS auto prevention. If there
 is any IP flow become big in short time, the switch will lock the source IP address for certain time to prevent the
 attack. Its hardware based prevention so it can prevent DOS/DDOS attack immediately and completely.
- **IEEE 1588v2 Technology :** The IEEE 1588v2 technology can fulfill precision time synchronization requirements for protection and control applications.
- Modbus TCP: This is a Modbus variant used for communications over TCP/IP networks.
- **IEEE 802.3az Energy-Efficient Ethernet :** This is a set of enhancements to the twisted-pair and backplane Ethernet family of networking standards that will allow for less power consumption during periods of low data activity. The intention was to reduce power consumption by 50% or more.

Railway Application

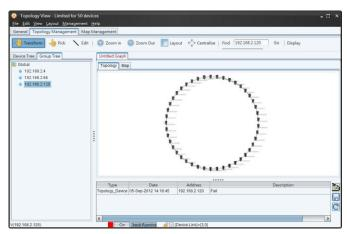


Open-Vision

ORing's switches are intelligent switches. Different from other traditional redundant switches, ORing provides a set of Windows utility (Open-Vision) for user to manage and monitor all of industrial Ethernet switches on the industrial network.



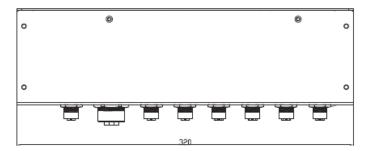
Commander Host Monitor

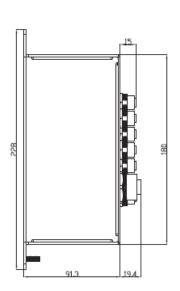


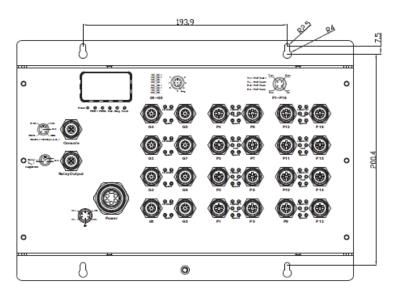
Topology View

Dimension

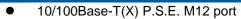
Unit: mm

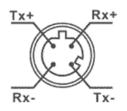






Pin Definition





M12 Pin Definition		
Pin No.	Pin No. Description	
#1	TD+ with PoE Power input +	
#2	TD- with PoE Power input +	
#3	RD+ with PoE Power input -	
#4	RD- with PoE Power input -	

7 6 2 3

10/100/1000Base-T(X) M12 port

M12 Pin Definition		
Pin No.	Description	
#1	BI_DC+	
#2	BI_DD+	
#3	BI_DD-	
#4	BI_DA-	
#5	BI_DB+	
#6	BI_DA+	
#7	BI_DC-	
#8	BI_DB-	

Specifications

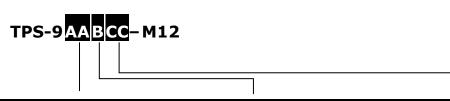
ORing Switch Model	TPS-9168GT-M12		
Physical Ports			
10/100Base-T(X) with P.S.E. Ports in			
M12 Auto MDI/MDIX	16 (4-pin D-coding)		
10/100/1000Base-T(X) ports in M12	8 (8-pin A-coding)		
Auto MDI/MDIX	8 (8-pin A-couing)		
Technology			
	IEEE 802.3 for 10Base-T		
	IEEE 802.3u for 100Base-TX		
	IEEE 802.3ab for 1000Base-T		
	IEEE 802.3x for Flow control		
	IEEE 802.3ad for LACP (Link Aggregation Control Protocol)		
	IEEE 802.1p for COS (Class of Service)		
Ethernet Standards	IEEE 802.1Q for VLAN Tagging		
	IEEE 802.1d for STP (Spanning Tree Protocol)		
	IEEE 802.1w for RSTP (Rapid Spanning Tree Protocol)		
	IEEE 802.1s for MSTP (Multiple Spanning Tree Protocol)		
	IEEE 802.1x for Authentication		
	IEEE 802.1AB for LLDP (Link Layer Discovery Protocol)		
	IEEE 802.3af PoE specification		
MAC Table	8k		
Priority Queues	8		
Processing	Store-and-Forward		
Switch Properties	Switching latency: 7 us		

	Switching bandwidth: 19.2Gbps
	Max. Number of Available VLANs: 4095
	IGMP multicast groups: 128 for each VLAN
	Port rate limiting: User Define
Jumbo frame	Up to 9.6K Bytes
	Device Binding security feature
	Enable/disable ports, MAC based port security Port based network access control (802.1x)
Security Features	VLAN (802.1Q) to segregate and secure network traffic
,	Radius centralized password management
	SNMPv3 encrypted authentication and access security
	Https / SSH enhance network security
	STP/RSTP/MSTP (IEEE 802.1D/w/s)
	Redundant Ring (O-Ring) with recovery time less than 30ms over 250 units
	Support TTDP Protocol (Train Topology Discovery Protocol) to map the IP address automatically TOS/Diffserv supported
	Quality of Service (802.1p) for real-time traffic
	VLAN (802.1Q) with VLAN tagging and GVRP supported
	IGMP Snooping
Software Features	IP-based bandwidth management
	Application-based QoS management
	DOS/DDOS auto prevention Port configuration, status, statistics, monitoring, security
	DHCP Server/Client/Relay
	SNTP, NTP for synchronizing of clocks over network
	SMTP Client
	Modbus TCP
	O-Ring
Network Redundancy	O-Chain MRP ^{*NOTE}
	MSTP (RSTP/STP compatible)
RS-232 Serial Console Port	RS-232 in M12 (A-coding) connector with console cable. 115200bps, 8, N, 1
LED indicators	3, 3,
	Court - Device LED v. 2
Power Indicator (PWR)	Green: Power LED x 2
Ring Master Indicator (R.M.)	Green: Indicates that the system is operating in O-Ring Master mode
O-Ring Indicator (Ring)	Green: Indicates that the system operating in O-Ring mode
Fault Indicator (Fault)	Green Blinking : Indicates that the Ring is broken.
rault Indicator (Fault)	Amber : Indicate unexpected event occurred Up of Green LED for Link/Act indicator.
10/100Base-T(X) M12 P.S.E. Port	Middle of Green LED for PoE enabled indicator.
Indicator	Down of dual color LED for Ethernet speed indicator : Amber for 100Mbps, off for 10Mbps
10/100/1000B T/V) M12 B+	Up of Green LED for Link/Act indicator.
10/100/1000Base-T(X) M12 Port Indicator	Down of dual color LED for Ethernet speed indicator : Green LED for 1000Mbps, Amber for 100Mbps, off for
marcator	10Mbps
Fault contact	
Relay	Relay output to carry capacity of 3A at 24VDC on M12 connector (5-pin A-coding)
Power	
Redundant Input power	Dual DC inputs. 48VDC on 5-pin M23 connector
Power consumption (Typ.)	13.11 Watts (power consumption of P.S.E. is not included)
Total PoE Output Power	240 Watts
·	
Overload current protection	Present
Reverse Polarity Protection	Present
Physical Characteristic	
Enclosure	IP-30
Dimension (W x D x H)	320 (W) x 91.3 (D) x228 (H) mm (12.60 x 3.59 x 8.98 inch.)
Weight (g)	3120 g
Environmental	
Storage Temperature	-40 to 85°C (-40 to 185°F)
Operating Temperature	-40 to 75°C (-40 to 167°F)
Operating reinperature	

^{*}NOTE: This function is available by request only.

Operating Humidity	5% to 95% Non-condensing
Regulatory approvals	
EMC	EN 55022, EN 55024(CE EMC),EN 50121-4,EN 60945, FCC, EN 50121-3-2(EN50155), EN 61000-6-2, EN 61000-6-4,IEC 61000-3-2, IEC 61000-3-3
EMI	FCC Part 15, CISPR (EN55022) class A, EN50155 (EN50121-3-2, EN55011, EN50121-4)
EMS	EN61000-4-2 (ESD), EN61000-4-3 (RS), EN61000-4-4 (EFT), EN61000-4-5 (Surge), EN61000-4-6 (CS), EN61000-4-8, EN61000-4-11
Shock	IEC60068-2-27
Free Fall	IEC60068-2-32
Vibration	IEC60068-2-6
Safety	EN60950-1
Railway	IEC 60571, IEC 62236-3-2
Warranty	5 years

Ordering Information



Code Definition	10/100Base-T(X) P. Port Number	P.S.E.	Additional Port Number	Additional Port Type
Option	- 16: 16 ports		- 8: 8 ports	- GT: 10/100/1000Base-T(X) port

	Model Name	Description
Available Model	TPS-9168GT-M12	EN50155 24-port managed PoE Ethernet switch with 16x10/100Base-T(X) P.S.E. and 8x10/100/1000Base-T(X), M12 connector

Packing List

- TPS-9168GT-M12 x 1
- ORing Tool CD x 1
- Quick Installation Guide x 1

Optional Accessories

- Open-Vision M500 : Powerful Network
 - Management Windows Utility Suit, 500 IP devices
- M12C: M12 cable accessories
- Console cable