
ioLogik E1200 Series

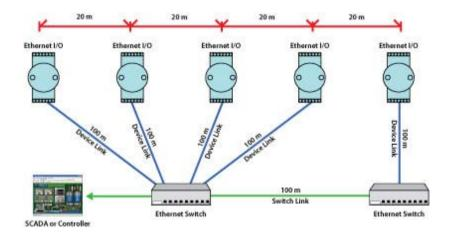
-Remote Ethernet I/O with 2-port Ethernet Switch



: Introduction

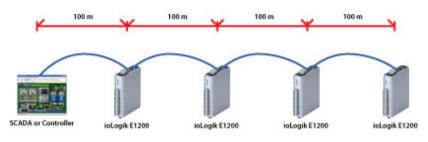
Star-topology for Ethernet Automation

Ethernet requires infrastructure equipment such as switches for connecting a variety of different devices to the network. This is unlike most field-bus automation networks that use a daisy-chain topology, which presents a bit of a problem for Ethernet automation applications since when connecting to Ethernet, meters and gauges must be formed in a "star" configuration. The ioLogik E1200 series provides an alternative to spending the time and money needed to figure out the best way to hook up your Ethernet switches. Since each E1200 unit has two built-in Ethernet switches, the E1200 solution is tailor-made for a daisy-chain type configuration.



Daisy-chained Ethernet I/O Connection

A new daisy-chained Ethernet I/O concept is now available. The ioLogik E1200 industrial remote Ethernet I/O has two embedded Ethernet switch ports that allow information to flow to another local Ethernet device or connect to the next ioLogik in the daisy-chain. Applications such as factory automation, security and surveillance systems, and tunnel monitoring, can make use of daisy-chained Ethernet for building multi-drop I/O networks over standard Ethernet cables. Many industrial automation users are familiar with the multi-drop configuration typically used in fieldbus applications. The daisy-chain function on the remote Ethernet I/O ioLogik E1200 not only increases the connection between machines and panels, but also lowers the cost of buying separate Ethernet switches, and at the same time reduces labor fees and cabling by a large percentage. For example, if a production facility contains 700 stations (20 points per station), the wiring cost reduction can reach 15% of the total implementation cost.



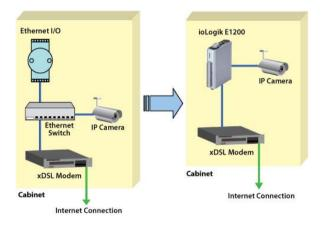
Efficient Ethernet Device Connectivity

The ioLogik E1200's built-in Ethernet switch ports can be cascaded to other Ethernet devices at the same location. A typical situation is a remote site that has a few sensors, devices, and Internet connectivity. Take a roadside cabinet as an example. The IP camera monitors activity on the street and an Ethernet I/O device handles environmental monitoring, intrusion, and alarms, and triggers the camera to take snapshots when needed.

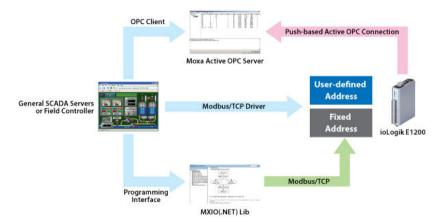
The traditional approach for this kind of remote monitoring application requires an additional switch or hub for connecting the Ethernet I/O device to the IP camera. A better approach is to connect another Ethernet device such as a PLC controller or an IPC in the same cabinet and use the industrial switch embedded in the ioLogik E1200. Not only does this solution reduce the number of failure points associated with an additional switch or hub, but it also reduces the amount of wiring needed for power, signals, and the network. Space inside the cabinet can also be saved.

Smart I/O Connectivity

Several approaches are available for controlling the ioLogik E1200 over an Ethernet network. As a traditional I/O solution, the ioLogik E1200 allows a central SCADA system or field controller to poll the I/O channel status via the standard, open Modbus/TCP protocol. Except for the default fixed Modbus/TCP address, the ioLogik E1200 provides the capability of letting users define the address by themselves. In



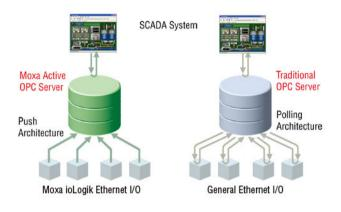
addition, the MXIO(.NET) library makes it easy for programmers to integrate their own software to the ioLogik in the field. Moreover, the ioLogik E1200 can leverage the benefits of the active technology of the ioLogik E2000 series with the free Active OPC Server package to seamlessly connect to any Windows-based SCADA system.




: OPC Connection to SCADA

Free Push-based Active OPC Server Lite Package

Active OPC Server Lite is a free software package provided by Moxa that operates as an OPC driver for an HMI or SCADA system. General OPC servers typically use the "poll/response," or so-called "pull" architecture, to connect to Ethernet I/O devices, which involves an HMI/SCADA system continuously sending out commands to collect relevant data. Moxa's Active OPC Server Lite, with its non-polling

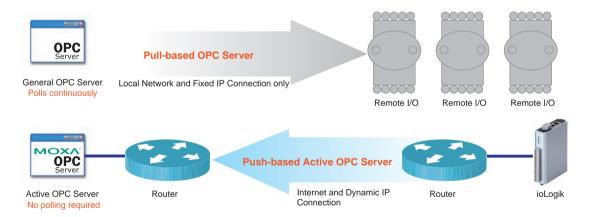


architecture, supports the standard OPC protocol, but also offers active (or "push") communication with Moxa's ioLogik series of Ethernet I/O products to HMI/SCADA systems, providing instant I/O status reports with "Active Tags." The event-driven active tags result in an I/O response time that is 7 times faster than other OPC Server packages, and results in an apparent 80% reduction in network traffic.



Dynamic IP/WAN Connection

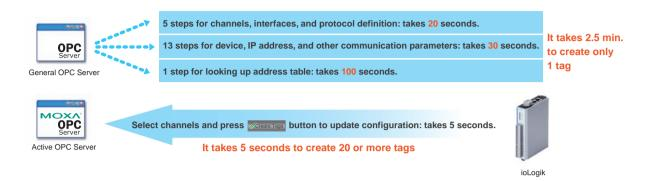
Active OPC Server Lite and ioLogik products provide the flexibility of configuring the ioLogik E1200 to use dynamic IP addresses. The ioLogik E1200 connects directly to the Active OPC Server Lite instead of being polled, which makes dynamic IP addressing and WAN Access to the Ethernet I/O device possible, and adds even greater flexibility by allowing connections across firewalls. I/O devices for traditional data acquisition applications are not capable of using this approach.



Patented Automatic Tag Generation

Patented "Auto Tag Generation" eliminates the headache of specifying target IP addresses, I/O channels, and data formats one by one, or editing and importing configuration text files since Active OPC Server Lite creates the tags for the target ioLogik automatically. One of the

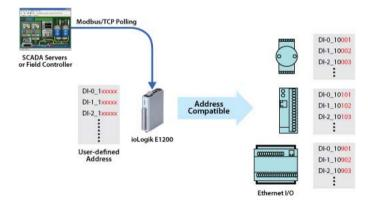
biggest payoffs is that users will no longer need to be trained to install and configure your OPC system, since setting up Active OPC Server Lite is done automatically with a single click of the mouse.



: User-defined Modbus Addressing

To control an input or output channel of a remote Ethernet I/O device running the most general Modbus/TCP protocol requires specifying the Modbus address of those input and output channels. This can take quite a bit of effort since you may need to look up the address and data type in the user's manual for address mapping, and can also cause problems once the I/O channels change or a device is replaced.

The ioLogik E1200's user-defined Modbus addressing offers the flexibility to make the Modbus address dynamic, and the address can be configured to be compatible with other Modbus devices. When a system is being replicated, or the filed I/O is being replaced, the user-defined Modbus eliminates the effort of reconfiguring the PC control software or field controller.



: Mechanical Design

DIN and Wall Mountable

The ioLogik E1200 is designed with a vertical form factor, and can be used with both DIN-Rail and Wall Mounting.



Stress-relief for Solid Wiring

A stress-relief connector at the bottom of the ioLogik E1200 helps prevent the wiring from being pulled out.



: Specifications

LAN

Ethernet: 2 x 10/100 Mbps switch ports, RJ45 Protection: 1.5 KV magnetic isolation Protocols: Modbus/TCP, TCP/IP, UDP, DHCP, Bootp, HTTP

Analog Input

Type: Differential input Resolution: 16 bits I/O Mode: Voltage / Current Input Range: 0 to 10 VDC, 4 to 20 mA

Accuracy: ±0.1% FSR @ 25°C ±0.3% FSR @ -10 and 60°C Sampling Rate (all channels): 12 samples/sec Input Impedance: 10M ohms (minimum)

Built-in Resistor for Current Input: 120 ohms

Digital Input

Sensor Type: NPN, PNP, and Dry contact I/O Mode: DI or Event Counter

Dry Contact:

• Logic 0: short to GND

• Logic 1: open

Wet Contact:

Logic 0: 0 to 3 VDC
 Logic 1: 10 to 30 VDC (DI COM to DI)
 Isolation: 3K VDC or 2K Vrms

Counter/Frequency: 150 Hz, power off storage

Digital Output

I/O Mode: DO or Pulse Output (up to 500 Hz)
Pulse Wave Width/Frequency: 1 ms/500 Hz
Over-voltage Protection: 45 VDC
Over-current Limit: 600 mA per channel
Over-temperature Shutdown: 175°C (typical), 150°C (min.)
Output Current Rating: Max. 200 mA per channel
Isolation: 3K VDC or 2K Vrms

Relay Output

Type: Form A (N.O.) relay outputs, 5A Contact Rating: 5 A @ 30 VDC, 5 A @ 250 VAC, 5 A @ 110 VAC Inductance Load: 2 A Resistance Load: 5 A Breakdown Voltage: 500 VAC Relay On/Off Time: 10 ms, 5 ms (Max.) Initial Insulation Resistance: 1G min. @ 500 VDC Expected Life: 100,000 times (Typical) Initial Contact Resistance: 30 milli-ohms (Max.) Pulse Output: 0.3 Hz at rated load Power Requirements

I ower nequirements

Power Input: 24 VDC nominal, 12 to 36 VDC Power Consumption: 130 mA typical @ 24 VDC

Physical Characteristics

Wiring: I/O cable max. 14AWG Dimensions: 27.8 x 124 x 84 mm (1.09 x 4.88 x 3.31 in) Weight: ioLogik E1210: 171 g ioLogik E1211: 187 g ioLogik E1212: 171 g ioLogik E1214: 177 g

ioLogik E1240: 179 g Environmental Limits

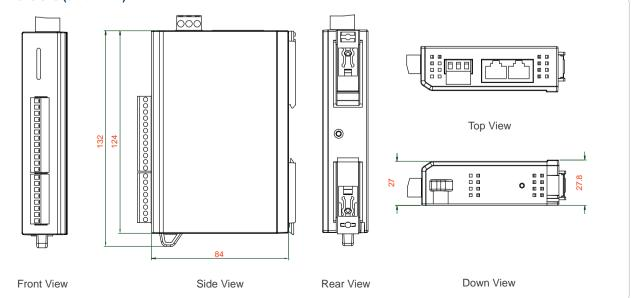
Operating Temperature: -10 to 60°C (14 to 140°F) Storage Temperature: -40 to 85°C (-40 to 185°F) Ambient Relative Humidity: 5 to 95% (non-condensing)

Regulatory Approvals

EMI: FCC Part 15, CISPR (EN55022) class A EMS: IEC 61000-4, IEC 61000-6 Shock: IEC 60068-2-27 Freefall: IEC 60068-2-32 Vibration: IEC 60068-2-6

Warranty

Warranty Period: 2 years Details: See www.moxa.com/warranty



Dimensions (unit = mm)-

NO

DLogik E1210 top to bottom)	ioLogik E1211 (top to bottom)		ioLogik E1212 (top to bottom)		ioLogik E1214 (top to bottom)		ioLogik E1240 (top to bottom)	
1 COM 0	1		1	COMO	1	COM	1	AIO+
2 DI0	2	D00	2	D10	2	DIO	2	AIO-
3 DI1	3	D01	3	DI1	3	DI1	3	Al1+
4 DI2	4	D02	4	DI2	4	DI2	4	Al1-
5 DI3	5	D03	5	DI3	5	DI3	5	AI2+
G GND	6	GND	6	GND	6	DI4	6	AI2-
7 DI4	7	D04	7	DI4	7	DI5	7	AI3+
3 DI5	8	D05	8	DI5	8	GND	8	AI3-
9 DI6	9	D06	9	DI6	9	R0_N0	9	Al4+
10 DI7		D07	10	DI7	10	R0_C	10	Al4-
11 COM 1	11		11	COM1	11	R1_N0	11	AI5+
12 DI8	12	D08	12	D100	12	R1_C	12	AI5-
13 DI9	13	D09	13	DIO1	13	R2_N0	13	Al6+
14 DI10		D010	14	DI02	14	R2_C	14	AI6-
15 DI11		D011	15	DIO3	15	R3_N0	15	AI7+
16 GND		GND	16	GND	16	R3_C	16	AI7-
17 DI12		D012	17	DIO4	17	R4_NO	17	
18 DI13		D013	18	DI05	18	R4_C	18	
19 DI14	19	D014	19	DI06	19	R5_N0	19	
20 DI15	20	D015	20	DI07	20	R5_C	20	

Ordering Information

ioLogik E1210: Remote Ethernet I/O with 2-port Ethernet switch and 16 DIs
 ioLogik E1211: Remote Ethernet I/O with 2-port Ethernet switch and 16 DOs
 ioLogik E1212: Remote Ethernet I/O with 2-port Ethernet switch, 8 DIs, and 8 DIOs
 ioLogik E1214: Remote Ethernet I/O with 2-port Ethernet switch, 6 DIs, and 6 Relays
 ioLogik E1240: Remote Ethernet I/O with 2-port Ethernet switch and 8 AIs

6